Recent Advancement in Using Genetic Engineering for Curing Deadly Diseases

¹ Kamal Murtala Farouq, ²Abdulaziz Umar Kurya,

Corresponding Author: Kamal Murtala Farouq

Sharda University, Greater Noida, (U.P)- India. School of Engineering and Technology;

Department of Genetic Engineering.

School of Life and Allied Health Sceinces, Glocal University, Saharanpur, (U.P) - India.

Abstract: CAR T-cell remedy is a "precision medicine" treatment, which means remedy that is tailored to person sufferers. It also belongs to a brand new group of most cancers treatments known as immunotherapy. In CAR T Cell remedy, a person's T-cells which might be a number of the body's maximum essential immune cells are taken from their blood, and then infused into the man or woman's bloodstream. As of late, one of the most encouraging novel malignancy treatments has been the improvement of illusory antigen receptor CAR T cells. Their best model is focusing on the B cell lineage explicit surface antigen CD19, But CARs allow T-cells to locate and kill most cancers-carrying cells, that may otherwise be tough to perceive. Once within the bloodstream, CAR T-cells maintain to multiply, and this is why the treatment is every now and then called a "living drug."In one tisagenlecleucel trial, eighty two % of the 79 children with ALL who obtained the treatment had been in remission 3 months after the infusion; at 18 months, the general survival bill become 70%. In every other trial, 40% of 93 adults with diffuse, big B-cell lymphoma showed a "whole response" a vear after the treatment. CARs permit T-cells to detect and kill most cancers-wearing cells, which can otherwise be difficult to become aware of, however carry a totally serious disturb known as cytokine open syndrome, in which what's every so often called a "typhoon" of cytokine proteins flood into the bloodstream because of Tcells at paintings. CAR T cells are much less powerful for continual lymphocytic leukemia. This assessment will summarize the concept of CAR-based immunotherapy and current scientific trial interest and could in addition speak some of the in all likelihood future demanding situations dealing with CAR-modification T cellular cures. Despite the truth that the significance of this techniques, a series of complications has been discovered together with cytokine open syndrome, blood stress, fever, and possible brain infection, and Patients have to be closely monitored for at the least a month after infusion, and many are admitted to medical institution for this tracking

Keywords T cell · Gene modification, chimeric antigen receptor, Cancer, immunotherapy

Date of Submission: 10-03-2020 Date of Acceptance: 24-03-2020

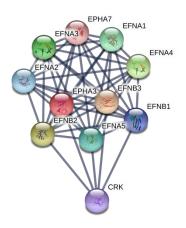
I. Introduction

CAR T-cell remedy is a "precision medicine" remedy, meaning treatment that is tailor-made to individual patients. The idea of the chimeric antigen receptor (CAR; also known as T-cell bodies or chimeric immune receptors) changed into at the start defined over 15 years ago by means of Zelig Eshhar and associates running on the Weissman Institute in Israel. The technique became based totally upon the concept of expressing novel receptors on the T cellular surface that could allow the T cellular to pick out intact protein antigens present at the surface of a target cell. T cells usually recognize peptide antigens which might be supplied in association with most important histocompatibility complex (MHC) proteins via the target cell. However, one well-documented tumor escape mechanism is the modulation or down-regulation of MHC on the surface of the tumor cell which there by effectively renders the tumor "invisible" to T cells, since binding of the T cell receptor to peptide-MHC is a pre-requisite for T cell Vector function .The direct recognition of protein antigens through a CAR would then make the tumor cell "visible" to T cell immune surveillance once more. Moreover, the use of a targeting system that functions independently of MHC means that the CAR can be used in a generic manner rather than having the restrictions that are imposed by the use of T cell receptor (TCR) approaches where the specific receptor is only suitable for patients expressing a specific MHC. In addition, CARs can substantially broaden the range of antigens recognizable by T cells to include carbohydrate and glycolipid tumor antigens that are not within the scope of TCR-based recognition. Consequently, these factors make the use of CARs highly attractive for adoptive gene-modified T cell therapy. The reader is also directed to other highly relevant and recent reviews of CAR T cell biology and clinical application and focused reviews detailing novel directions of CAR T cell therapy approaches. . In CAR T Cell theraphy, a person's T-cells which are among the body's most important immune cells are taken from their blood, and then infused into the person's bloodstream, however in recent years, one of the most promising novel cancer therapies has been the development of chimeric antigen receptor CAR) T cells. Their most successful example is targeting the B cell lineage-specific surface antigen CD19, CAR stands for "chimeric antigen receptor," which is the greater genetic count delivered to the T-cells. This method detects and kills most cancers-carrying cells that may in any other case be tough to identify. Once within the bloodstream, CAR T-cells continue to multiply, and this is why the treatment is now and again called a "residing drug." Moreover, numerous cell parts of CAR T cell treatment stay cloud. In cerebrum tumors, CAR T cells face extra obstructions, as the dealing of insusceptible cells to the mind is firmly controlled and penetration of resistant cells into the tumor center just as their practical industriousness might be hindered because of the profoundly immunosuppressive tumor microenvironment. Current theories of CAR T cell tumor penetration examples, multiplication, and intratumoral movement depend on low-goals strategies, (for example, positron discharge tomography or bioluminescence imaging), ex vivo examinations, or in vitro tests, blocking rehashed investigation of individual cell conduct and tumor reactions in subtleties. The most striking accomplishment of CAR T cells has been accomplished in CD19+ B cell malignancies. Huge numbers of these semis fluid hematological malignancies live in the bone marrow, a specialty effectively available for intravascular T cells. In strong CD19+ tumors, Such as PCNSL, CAR T cells face 3 significant, extra hindrances: blocked movement toward the tumor, restricted entrance into the tumor, and a profoundly immunosuppressive tumor microenvironment, none of which have been envisioned in vivo at single-cell goals previously. Furthermore, CAR T cell preliminaries have come up short on the likelihood to over and again evaluate the point by point cell elements at precisely the same tumor site. CAR T-cell management has shown some very promising effects within the remedy of blood cancers as nicely. In one tisagenlecleucel trial, 82 percent of the 79 children with ALL who acquired the treatment were in remission 3 months after the implantation; at year and a 1/2, the overall persistence charge was 70 percent. In any other, 40 percentage of ninety three grown with diffuse large B-cell lymphoma verified a "total response" a year after the remedy. The two preliminaries were single-arm and both were bolstered by Novartis, the Swiss-based pharmaceutical organization that fabricates and has the patent for Kymriah. Most preclinical investigations of CAR T cells have utilized human CAR T cells. In any case, a few human cytokines need action on murine receptors, (for example, human IFN-y, human GM-cerebrospinal liquid (CSF), or human IL-3 on murine receptors) and the other way around, (for example, murine IL-6 on human receptors).

Current clinical preliminaries utilize both intracranial and i.v. utilization of CAR T cells to treat mind tumors, as the ideal course of conveyance stays indistinct. In a few preclinical tumor models (counting cerebrum tumors), provincial infusion has prompted before, CAR T cell actuation, higher viability, and longer industriousness contrasted and i.v. infusion. In any case, intracerebral infusion in patients with symptomatic mind tumors conveys a raised procedural hazard contrasted and i.v. application. Besides, a case report has as of late been distributed of a patient experiencing fundamental DLBCL with secondary, intracerebral lymphoma sign, which totally relapsed after i.v. hostile to CD19 CAR T cell infusion, recommending a conceivably positive impact of i.v. Vehicle T cell conveyance in CNS lymphoma .CAR T cells have been appeared to successively contact and kill a few tumor cells, with quicker development of an IS and increasingly fast separation of tumor cells contrasted and TCR-intervened cytotoxicity. Along these lines, while applying cytotoxic capacity, CAR T cell speed may display higher intratumoral speeds. In any case, the most energizing about these outcomes is that the patients who took an interest in these examinations were inert to or had backslid on various occasions in the wake of getting chemotherapy or potentially bone marrow transplant. "Vehicle Ts have opened up another treatment choice for us for kids who are generally untreatable," says Donna Wall, pediatric hematologist and area leader of the bone and marrow transplant program at Sick Kids Hospital. "We're unquestionably observing child and generally dither utilizing the fix word that we had definitely no different alternatives for."

Moreover, CAR T-cellular remedy is called a "one-time remedy" as soon as the cells are in your body, they're there to stay. But some sufferers obtain a second infusion, as Cameron Lahti did, while it turned into located, six months after the primary infusion, that he had a few "baby B-cells" in his gadget. People who receive CAR T have their B-cells checked often and can assume to get hold of a weekly or monthly infusion of immune globulin for the rest in their lives. "As lengthy as the CAR Ts are operating, the patient will not make IG, and so we have to provide that substitute," In addition to these treatment complexities, there are some of logistical challenges that include administering tisagenlecleucel. For example, fee. Tisagenlecleucel is priced at \$475,000 within the U.S., and £282,000 in the U.K. The fee submitted to CADTH for Canada by way of Novartis is confidential. But as Harindra Wijeysundera, vice-president of scientific devices and clinical interventions at CADTH advised the Globe and Mail in December, the drug's rate is only part of the fee of handing over the treatment. Other costs include pre- and publish-infusion monitoring which thus far has usually been inpatient and also transportation and accommodation for sufferers to the centers legal by Novartis to offer the treatment. Currently simplest five provinces in Canada have such facilities.

GENE MAPPING OF CHIMERIC ANTIGEN RECEPTOR



Network status:

Number of nodes: 11 Expected number of nodes: 10 Number of edges: 50 PPI enrichment p-value <1.0e⁻¹⁶

Average node degree: 9.09 average local clustering coefficient 0.9

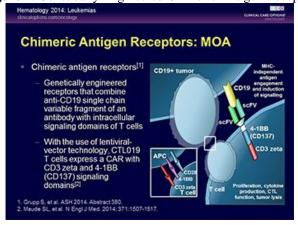
GENE ONTOLOGY OF CHIMERIC ANTIGEN RECEPTORS

Biological Process (GO)						
Description	count in gene set	false discovery rate				
Ephrin receptor signaling pathway	11 of 9	1.02e-23				
Neuron projection development	10 of 616	2.75e-12				
Axon development	9 of 377	4.31e-12				
Axon guidance	8 of 220	7.89e-12				
Neuron projection morphogenesis	9 of 448	1.1e-11				

Molecular function (GO)				
Description	count in gene set	false discovery rate		
Ephrin receptor binding	9 of 28	5.35e-22		
Protein tyrosine kinase activity	6 of 180	1.37e-08		
Ephrin receptor activity	4 of 19	1.44e-08		
Transemembrane-ephrin receptor activity	4 of 9	5.27e-07		
Protein binding	10 of 6605	0.00		

Cellular component (GO)				
Description	count in gene set	false discovery rate		
Anchored component of membrane	5of 156	1.74e-06		
Plasma membrane part	9 of 2651	1.8e-05		
Intrinsic component of plasma membrane	8 of 1641	1.8e-05		
Plasma membrane	11 of 5159	1.8e-05		
membrane part	11 of6517	0.00010		

Figure 1: Genetically Engineered Chimeric Antigen Receptor



II. Challenges in CAR T cell Therapy

Despite the fact that the CAR T-cell remedy plays, a series of challenges has been faced.

- 1. The wait time between extraction and infusion can be two to four months, or even longer. During that time, a patient's treatment goes into what calls a "holding pattern." They need to be given "just enough and not too much" chemotherapy. Which is one "one of the harder parts of treatment,"
- 2. The number of T-cells that a patient has in their circulation, use and the functions of those cells is something that can't control.
- 3. A patients Wall sees will have an intense confusion called cytokine discharge disorder, in which what is some of the time called a "storm" of cytokine proteins flood into the circulation system because of T-cells at work.
- 4. It can prompt serious issues with circulatory strain, fever, organ capacity, and conceivable cerebrum aggravation. It is normally treatable and regularly brief, yet requires prompt consideration.
- 5. Patients must be intently observed for at any rate a month after remedy, and many are admitted to medical clinic for this checking period.

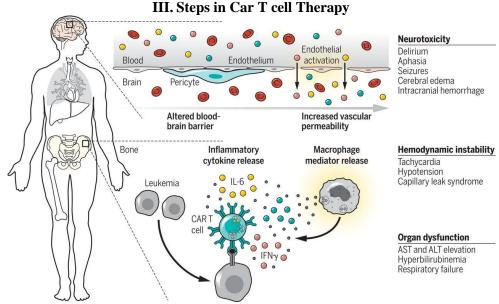
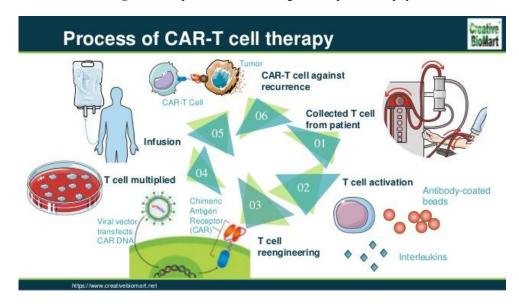


Figure 2: Steps in Chimeric Antigen Receptor Theraphy



Step: 1

Removal of T cells from the body and after the organization the cells will then return back to the patient.

Step: 2

The collected T cells are sent to a manufacturing site

At the producing site, receptors (or hooks) are brought to the T cells, programming them to create the affected person's specific CAR T cellular therapy.

This can take from 10 days to numerous weeks to complete.

Step: 3

Around multi week before CAR T cell treatment, patients will get low dosages of chemotherapy to help set up their body for their new CAR T cells. The reason for this chemotherapy is to account for new, customized T cells. While the patient's CAR T cells are being made at the assembling site, their PCP may likewise prescribe different medications.

Patients will plan for CAR T cell treatment.

Step: 4

Restoring the customized T cells CAR T cell treatment mixture.

At the emergency clinic or center, patients will get their own CAR T cells by mixture. The procedure typically takes around 60 minutes; however a few patients may need to stay in the medical clinic for various days after the remedy, to be checked.

Step: 5

Patients will be checked for reactions.

After the CAR T cell treatment implantation, patients will be observed intently by their primary care physician for conceivable reactions. There is a likelihood that patients may encounter serious reactions that require treatment, a more extended medical clinic remains, or which may even cause short-lived. Time at the emergency clinic will shift dependent on the patient's danger of symptoms. Patients will return home when their primary care physician feels it is protected. Nonetheless, they may need to come back to the clinic if reactions create in the wake of coming all the way back.

Steps: 6

Proceeded development.

To more readily comprehend the long pull result of CAR T cell treatment, specialists will pursue a patient to test whether the CAR T cell treatment is working and to look for reactions. The recurrence of these subsequent meet-ups may fluctuate and will be dictated by the specialist.

IV. Clinical Studies and FDA Approvals

As of August 2017, there have been round 200 clinical trials happening globally related to CAR-T cells. Around 65% of those trials centered blood cancers, and eighty% of them concerned CD19 CAR-T cells targeting B-cell cancers. In 2016, research began to explore the viability of different antigens, which include CD20. The first FDA permitted CAR-T remedies both goal the CD19 antigen, that is located on many types of B-cell cancers. Tisagenlecleucel is permitted to treat relapsed/refractory B-cell precursor acute lymphoblastic leukemia, at the same time as axicabtagene ciloleucel is accepted to deal with relapsed/refractory diffuse massive B-cell lymphoma (DLBCL). Although the preliminary scientific remission charges after CAR-T cellular remedy in ALL sufferers are as excessive as 90%, long term survival prices are a lot lower. The motive is generally the emergence of leukemia cells that do not specific CD19 and so evade recognition by using the CD19–CAR T cells, a phenomenon referred to as antigen get away. Preclinical studies developing CAR-T cells with dual concentrated on of CD19 plus CD22 or CD19 plus CD20 have demonstrated promise, and trials reading bispecific focused on to avoid CD19 down-law are ongoing.

V. Breakthrough of Cancer in Canada

In the wake of getting CAR T-cell treatment, Cameron Lahti asked his people for what good reason he didn't get it in any case. "It's simpler than chemotherapy," he told the New market Era. Cameron reacted to CAR T, however a few children are too incapacitated their T-cells also undermined to return by it, after months or long stretches of having the illness and of being treated with chemotherapy. "Will it work better on the off chance that we treat prior over the span of children's leukemia?" says Donna Wall. "No one knows. Will we have the option to supplant bone marrow transplants? Will we have the option to supplant the three years of chemotherapy?" Furthermore, no one knows yet. What is clear, however, is that following quite a while of improvement, CAR T-cell treatments are going to fire growing up like daffodils in the spring. Wellbeing Canada is as of now taking a gander at a subsequent one called axicabtagene ciloleucel, which has been prescribed for business use by the FDA in the U.S., and which has applications for non-Hodgkin's lymphoma. What's more, it's been accounted for that there are in any event 20 CAR T-cell treatments as of now "traveling through clinical preliminaries toward FDA audit."

"There's potential later on for these treatments to be compelling against leukemia and lymphoma, yet additionally against numerous others significantly more typical sorts of malignant growth, the supposed strong

tumors lung, bosom, colon, cerebrum," says Rob Holt, teacher of medicinal hereditary qualities at UBC and Simon Fraser University. "They haven't yet been created to the state where they function admirably in all malignancies; however those boundaries are going to fall. Furthermore, the inquiry becomes, in Canada specifically, in the event that we have a widespread medicinal services framework, how could these treatments get all around accessible?"

Holt is the task lead in medicinal services execution examine as of now being supported by the nonbenefit BioCanRx that is investigating whether it's conceivable to configuration, produce and convey CAR Tcell treatments inside a general social insurance framework. His group as of late presented a proposition to test what is basically what might be compared to a conventional CAR T-cell treatment in a clinical preliminary. "An ever increasing number of individuals are seeing this simply won't fly in the general human services frameworks," says Holt. "Things being what they are, a few patients, those in most noteworthy need, will have the option to get the treatment and it will be repaid, however then what happens 10 years or 20 years not far off when now all malignant growth should be dealt with along these lines? It can possibly be bleeding edge treatment, fundamentally supplant customary chemotherapy.

VI. Conclusion

CAR T-cell is a "precision medicine" treatment, meaning remedy that is tailored to person sufferers. It also belongs to a new group of cancer treatments called immunotherapy. In CAR T, someone's T-cells which can be the various frame's maximum crucial immune cells are taken from their blood, and then infused into the man or woman's bloodstream. CAR stands for "chimeric antigen receptor," that's the more genetic remember brought to the T-cells. CARs permit T-cells discover and kill most cancers-carrying cells, which could otherwise be tough to discover however it's far beyond chemotherapy and targeted therapies together with kinase inhibitors, therapeutic antibodies, bispecific antibodies, and antibody-drug conjugates. Engineered CAR-T cells have shown promising outcomes in medical trials, specifically in patients with B cellular malignancies refractory to established treatment options, consequently the most notable achievement of CAR T cells has been performed in CD19+ B cell malignancies. Despite the reality that the significance of this method a number of demanding situations were discovered which include cytokine release syndrome, blood strain, fever, organ function, and feasible brain inflammation, and Patients need to be closely monitored for at the least a month after infusion, and many are admitted to health facility for this monitoring duration.

References

- [1]. "A Cure for Cancer? How CAR-T Therapy is Revolutionizing Oncology" (Press release). Labiotech. March 8, 2018. Retrieved April 19, 2018.
- Fox, Maggie (July 12, 2017). "New Gene Therapy for Cancer Offers Hope to Those With No Options Left". NBC News. Srivastava S, Riddell SR (August 2015). "Engineering CAR-T cells: Design concepts". Trends in Immunology.
- [3].
- Sadelain M, Brentjens R, Rivière I (April 2013). "The basic principles of chimeric antigen receptor design". Cancer Discovery. [4].
- Hartmann J, Schüßler-Lenz M, Bondanza A, Buchholz CJ (2017). "Clinical development of CAR T cells-challenges and [5]. opportunities in translating innovative treatment concepts". EMBO Molecular Medicine.
- [6]. XJ, Sun XY, Huang KM, Zhang L, Yang ZS, Zou DD, Wang B, Warnock GL, Dai LJ, Luo J (December 2015). "Therapeutic potential of CAR-T cell-derived exosomes: a cell-free modality for targeted cancer therapy". Oncotarget.
- Jin C, Yu D, Hillerdal V, Wallgren A, Karlsson-Parra A, Essand M (2014-03-05). "Allogeneic lymphocyte-licensed DCs expand T [7]. cells with improved antitumor activity and resistance to oxidative stress and immunosuppressive factors". Molecular Therapy. Methods & Clinical Development.
- [8]. Makita S, Yoshimura K, Tobinai K (June 2017)." Clinical development of anti-CD19 chimeric antigen receptor T-cell therapy for B-cell non-Hodgkin lymphoma". Cancer Science.
- Jin C, Fotaki G, Ramachandran M, Nilsson B, Essand M, Yu D (July 2016). "Safe engineering of CAR T cells for adoptive cell [9]. therapy of cancer using long-term episomal gene transfer". EMBO Molecular Medicine.
- [10]. Hartmann J, Schüßler-Lenz M, Bondanza A, Buchholz CJ (September 2017). "Clinical development of CAR T cells-challenges and opportunities in translating innovative treatment concepts". EMBO Molecular Medicine.
- Lim WA, June CH (February 2017). "The Principles of Engineering Immune Cells to Treat Cancer".
- Almåsbak H, Aarvak T, Vemuri MC (2016). "CAR T Cell Therapy: A Game Changer in Cancer Treatment". [12].
- [13]. T. Giavridis et al., CAR T cell-induced cytokine release syndrome is mediated by Macrophages and abated by IL-1 blockade. Nat. Med. 24, 731-738 (2018).
- [14]. A. Raziuddin et al., Receptors for human alpha and beta interferon but not for Gamma interferon is specified by human chromosome 21. Proc. Natl. Acad. Sci. U.S.A. 81, 5504-5508 (1984).
- M. G. Manz, Human-hemato-lymphoid-system mice: Opportunities and challenges. Immunity 26, 537-541 (2007).
- P. S. Adusumilli et al., Regional delivery of mesothelin-targeted CAR T cell therapy generates potent and long-lasting CD4dependent tumor immunity. Sci. Transl. Med. 6, 261ra151 (2014).
- [17]. S. J. Priceman et al., Regional delivery of chimeric antigen receptor-engineered T cells effectively targets HER2+ breast cancer metastasis to the brain. Clin. Cancer Res. 24, 95-105 (2018).
- A. Nellan et al., Durable regression of Medulloblastoma after regional and intravenous delivery of anti-HER2 chimeric antigen receptor T cells. J. Immunot (2018).
- A. J. Davenport et al., CAR-T cells inflict sequential killing of multiple tumor target Cells, (2015).
- A. J. Davenport et al., Chimeric antigen receptor T cells form non classical and potent Immune synapses driving rapid cytotoxicity. Proc. Natl. Acad. Sci. U.S.A. 115, E2068-E2076 (2018).
- [21]. J. S. Abramson et al., Anti-CD19 CAR T cells in CNS diffuse large-B-cell lymphoma. N. Engl. J. Med.

- [22]. Gross G, Waks T, Eshhar Z (1989) Expression of immunoglobulin- T-cell receptor chimeric molecules as functional receptors with antibody-type specificity.
- [23]. Garrido F, Cabrera T, Concha A, Glew S, Ruiz-Cabello F, Stern PL (1993) Natural history of HLA expression during tumour development.
- [24]. Mezzanzanica D, Canevari S, Mazzoni A, Figini M, Colnaghi MI, Waks T, Schindler DG, Eshhar Z (1998) Transfer of chimeric receptor gene made of variable regions of tumor-specific antibody confers anticarbohydrate specificity on T cells.
- [25]. Kershaw MH, Teng MW, and Smyth MJ, Darcy PK (2005) Supernatural T cells: genetic modiWcation of T cells for cancer therapy.
- [26]. Murphy A, Westwood JA, Teng MW, Moeller M, Darcy PK, Kershaw MH (2005) Gene modification strategies to induce tumor immunity.
- [27]. Brenner MK, Heslop HE (2010) Adoptive T cell therapy of cancer.
- [28]. Bridgeman JS, Hawkins RE, Hombach AA, Abken H, Gilham DE (2010) Building better chimeric antigen receptors for adoptive T cell therapy.
- [29]. Kalos M (2012) Muscle CARs and TcRs: turbo-charged technologies for the (T cell) masses.
- [30]. Chmielewski M, Abken H (2012) CAR T cells transform to trucks: chimeric antigen receptor-redirected T cells engineered to deliver inducible IL-12 modulate the tumour stroma to combat cancer.

Kamal Murtala Farouq,etal. "Recent Advancement in Using Genetic Engineering for Curing Deadly Diseases." *IOSR Journal of Biotechnology and Biochemistry (IOSR-JBB)*, 6(2), (2020): pp. 11-17.